
# **UltiMaker PPS CF**

# Technical data sheet

UltiMaker PPS CF is a carbon fiber reinforced polyphenylene sulfide (PPS) filament and the next level composite material for the UltiMaker Factor 4. It has excellent performance while still being easy to print using HT print cores.



### General overview

**Applications** 

Chemical composition See UltiMaker PPS CF safety data sheet, section 3

Key features Replace metal and PEEK parts with a cost effective and easy to

manufacture solution. PPS CF prints reliably in great precision on the UltiMaker Factor 4 yielding flame retardant, temperature resistant (>230 °C)

and chemical resistant (insoluble in all solvents below 200°C) parts. It has

great strength and stiffness with next level durability.

Functional prototyping, tooling, manufacturing aids in various industries

such as automotive, railway, aerospace.

Non-suitable for In vivo applications. Applications where the printed parts are exposed to

temperatures higher than 230 °C.

# Filament specifications

Method (standard)ValueDiameter-2.85 mmMax. roundness deviation-0.1 mmNet. filament weight-500 gFilament length-~61 m

### Color information

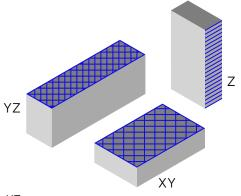
Color Metallic Anthracite Color code RAL 7016



# Mechanical properties

All samples where 3D printed, see notes section.

	Test method	Typical value XY (flat)	Typical value YZ (side)	Typical value Z (up)
Tensile (Young's) modulus	ASTM D3039 (1 mm/min)	4376 ± 72 MPa	7766 ± 166 Mpa	2392 ± 114 MPa
Tensile stress at yield	ASTM D3039 (5 mm/min)	47.5 ± 1.9 MPa	-	-
Tensile stress at break	ASTM D3039 (5 mm/min)	47.3 ± 1.7 MPa	72.6± 2.3 MPa	20.1 ± 1.3 MPa
Elongation at yield	ASTM D3039 (5 mm/min)	1.9 ± 0.1 %	-	-
Elongation at break	ASTM D3039 (5 mm/min)	2.0 ± 0.1 %	2.2 ± 0.1 %	1.1 ± 0.2 %
Flexural modulus	ISO 178 (1 mm/min)	5106 ± 75 MPa	6175 ± 96 MPa	1886 ± 51 MPa
Flexural strength	ISO 178 (5 mm/min)	87.0 ± 1.2 MPa at 2.6% strain	95.2 ± 0.6 MPa at 1.9% strain	56.3 ± 0.8 MPa at 3.6% strain
Flexural strain at break	ISO 178 (5 mm/min)	2.8 ± 0.2 %	1.9 ± 0.0 %	3.6 ± 0.3 %
Charpy impact strength (at 23 °C)	ISO 179-1/1eB (notched)	4.8 ± 0.2 kJ/m <sup>2</sup>		
Charpy impact strength (at 23 °C)	ISO 179-1/1eU (Unnotched)	11.6 ± 0.8 kJ/m²		
Hardness	ISO 7619-1 (Durometer, Shore D) 80 Shore D			
Mechanical properties (Annealed	)			
Tensile (Young's) modulus	ASTM D3039 (1 mm/min)	4616 ± 94 Mpa	8632 ± 184 MPa	2507 ± 39 Mpa
Tensile stress at yield	ASTM D3039 (5 mm/min)	-	-	-
Tensile stress at break	ASTM D3039 (5 mm/min)	52.3 ± 2.8 Mpa	83.9 ± 1.4	19.4 ± 2.4
Elongation at yield	ASTM D3039 (5 mm/min)	-	-	-
Elongation at break	ASTM D3039 (5 mm/min)	2.0 ± 0.1	2.0 ± 0.1	1.1 ± 0.2
Flexural modulus	ISO 178 (1 mm/min)	5558 ± 92 MPa	6782±98 MPa	1880± 132 MPa
Flexural strength	ISO 178 (5 mm/min)	97.3 ± 1.3 MPa at 2.3% strain	108.1 ± 1.7 MPa at 1.8 % strain	55.6 ± 1.3 MPa at 3.2 % strain
Flexural strain at break	ISO 178 (5 mm/min)	2.3 ± 0.1 %	1.8 ± 0.1 %	3.2 ± 0.1 %
Charpy impact strength (at 23 °C)	ISO 179-1/1eB (notched)	3.8 ± 0.2 kJ/m²		
Charpy impact strength(at 23 °C)	ISO 179-1/1eU (Unnotched)	12.0 ± 0.5 kJ/m²		
Hardness	ISO 7619-1 (Durometer, Shore I	D) 81 Shore D		

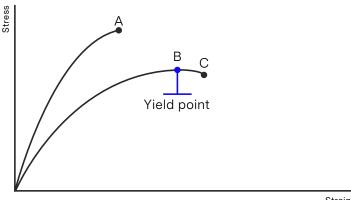


- I. Side YZ
- II. Flat XY
- III. Upright  ${\sf Z}$

#### Print orientation

As the FDM process produces a part in a layered structure, mechanical properties of the part vary depending on orientation of the part. In-plane there are differences between walls (following contours of the part) and infill (layer of 45° lines). These differences can be seen in the data for XY (printed flat on the build plate - mostly infill) and YZ (printed on its side - mostly walls). Additionally, the upright (Z direction) give information on the strength of the interlayer adhesion of the material. Typically the interlayer strength (Z) has the lowest strength in FDM.

**Note:** All samples are printed with 100% infill - blue lines in the illustration indicate typical directionality of infill and walls in a printed part.



- Strain
- A. Tensile stress at break, elongation at break (no yield point)
- B. Tensile stress at yield, elongation at yield
- C. Tensile stress at break, longation at break

#### Tensile properties

Printed parts can yield before they break, where the material is deforming (necking) before it breaks completely. When this is the case, both the yield and break points will be reported. Typical materials that yield before breaking are materials with high thoughness like Tough PLA, Nylon, and CPE+. If the material simply breaks without yielding, only the break point will be reported. This is the case for brittle materials like PLA and PC Transparent as well as elastomers (like TPU).

### Thermal properties

	rest method	value
Melt mass-flow rate (MFR)	ISO 1133 (300°C, 2.16 kg)	22.1g/10 min
Heat Deflection(HDT) at 0.455 MPa*	ISO75-2/B	>230°C
Heat Deflection(HDT) at 1.82 MPa*	ISO 75-2/A	104°C
Vicat softening temperature*	ISO306/A120	>230°C
Glass transition	ISO 11357 (DSC, 10°C/min)	102°C
Melting temperature	ISO 11357 (DSC, 10°C/min)	282°C

### Thermal properties (annealed)

	Test method	Value
Heat Deflection(HDT) at 0.455 MPa*	ISO 75-2/B	>230°C
Heat Deflection(HDT) at 1.82 MPa*	ISO 75-2/A	137°C
Vicat softening temperature*	ISO306/A120	>230°C

### Other properties

	Test method	Value	
Specific gravity	ISO 1183	1.28 g/cm³	
Flame classification	Meets UL94 V0		

### **Notes**

\*3D printing: all samples were printed using a new spool of material loaded in a Factor 4 with normal intent profiles using 0.2 mm layer height with HT 0.6 print core and 100% infill, using UltiMaker Cura 5.7.0. Samples were printed 'one-at-a-time'. Printed samples were conditioned in room temperature for at least 24h before measuring.

#### Specimen dimensions (LxWxH):

- Tensile test: 215 x 20 x 4 mm
- Flexural/Vicat/HDT: 80 x 10 x 4 mm
- Charpy: 80 x 10 x 4 mm with printed Notch (Type 1eB)

### Disclaimer

Any technical information or assistance provided herein is given and accepted at your risk, and neither UltiMaker nor its affiliates make any warranty relating to it or because of it. Neither UltiMaker nor its affiliates shall be responsible for the use of this information, or of any product, method or apparatus mentioned, and you must make your own determination of its suitability and completeness for your own use, for the protection of the environment, and for the health and safety of your employees and purchasers of your products. No warranty is made of the merchantability or fitness of any product; and nothing herein waives any of UltiMaker's conditions of sale. Specifications are subject to change without notice.

Value